



# FINANCIAL AVENUE **USER GUIDE**



Your institution has teamed up with Inceptia, a private, nonprofit organization, to provide online financial education to help you gain important knowledge about the basics of personal money management. You'll have access to videos, tools, articles, calculators and much more. This quick-start guide will help you set up your account and begin exploring all that Financial Avenue has to offer.

#### **BEGIN YOUR JOURNEY**

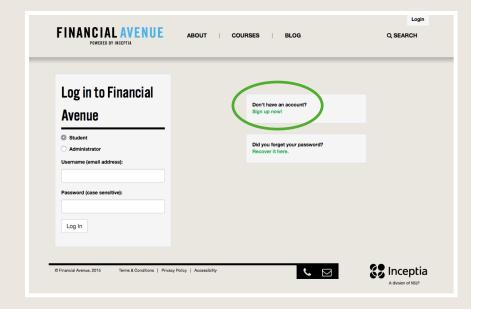
Get started by setting up your account:

- 1 Go to www.FinancialAvenue.org.
- 2 Click the Login button to create your new account.

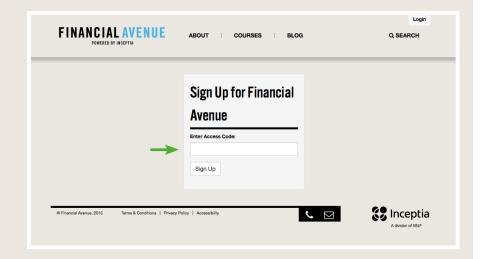


## FINANCIAL AVENUE USER GUIDE

Within the Don't have an account? section, select Sign up now!



4 Enter the access code provided to you by your institution and click Sign Up.

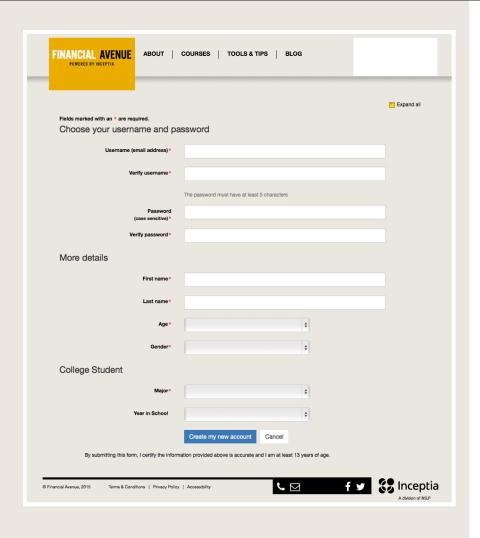


### FINANCIAL AVENUE USER GUIDE

6 Complete all of the fields indicated.

Please note: When entering your email address, please be sure to use your school account. Your institution may also include additional registration fields. Once all fields are completed, click Create my new account.

6 Voila! You are now ready to explore Financial Avenue. Once you create your account, all you need is your email and password to login again.



Your institution may designate certain courses as those which must be completed. Please check with your administrator to verify program requirements

#### QUESTIONS/SUPPORT

Inceptia Customer Service 888.454.4668 customerservice@financialavenue.org

### FINANCIAL AVENUE



SCHOOL NAME ACCESS CODE **CUSTOMIZED MESSAGE**